
**Fødevarestyrelsen** 



# Schrödinger's cows – defining herd locations in Denmark

Maya Gussmann, Søren Saxmose Nielsen, Matt Denwood Section of Animal Health and Welfare

makg@sund.ku.dk

# The Danish Central Husbandry Register (CHR)

- Established in 1993
- Contains registrations of herds of various types and animal species
- Registered data include
  - Animal species
  - Number of animals
  - Date of registration
  - Closing date
  - Owner
  - Keeper (if someone else looks after the animals)
  - Coordinates

# 

### Address and coordinate types

#### Address types

- Farm address
  - Owner's shipping address 162

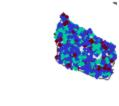
39546

7243

- Owner's provisional address
- Converted user address
- Keeper's shipping address
- Keeper's provisional address
- Financial address
  - inanciai address

#### **Coordinate types**

- Coordinates from address
- Animal location (manually entered)



# Cattle farms in numbers (May 2024)

**90903** herds, of which **4916** closed before 1993

76373 farms, of which 4886 closed before 1993

14918 active herds

14061 active farms

Oldest registration from April 1982

42863 herds with farm address only

32469 herds with 2 addresses

13986 herds with 3 addresses1466 herds with 4 addresses

115 herds with 5 addresses

4 herds with 6 addresses

61613 addresses with 1 herd

8363 addresses with 2 herds

1766 addresses with 3 herds

**758** addresses with more than 3 herds Maximum number of herds per address: **3702** 

70839 addresses with 1 farm

**885** addresses with 2 farms

38 addresses with 3 farms

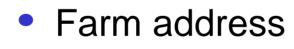
8 addresses with more than 3 farms

156222 herd-address-combinations registered

4802 herds without any address coordinates across all address types (606 active)3364 herds without any animal locations

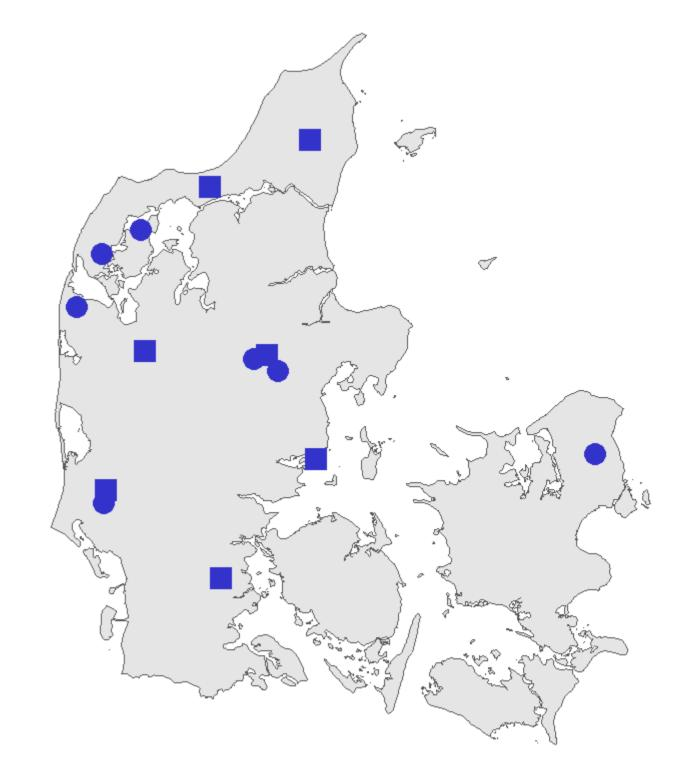
across all address types (**0** active)

So where are the cows...?



Converted keeper address

Figure. Approximate animal locations for farm addresses and converted keeper addresses of herds with a distance of more than 50 km.

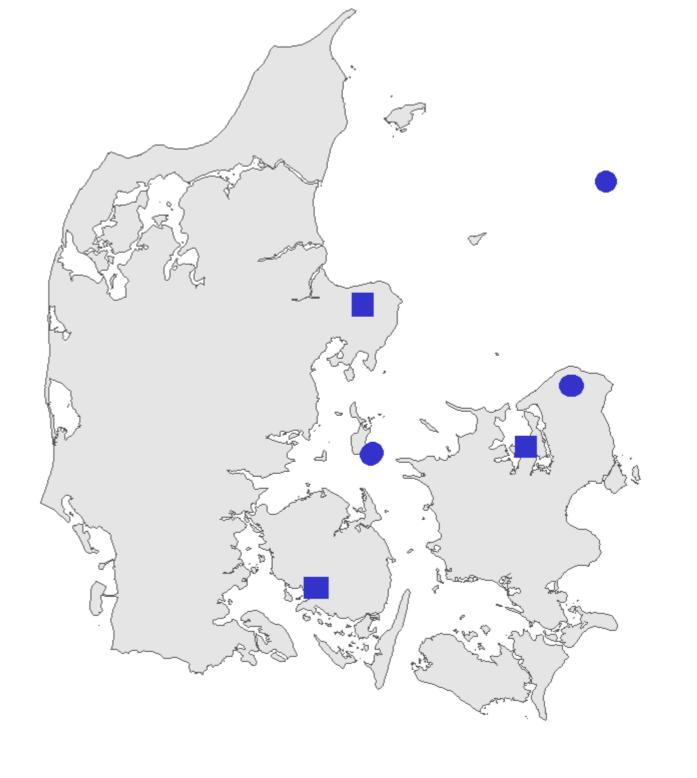


There are **35890** herds with valid animal locations for both farm address and converted keeper address. **268** of those have a positive distance, ranging from **0.95 m** to **137.5 km**, with a median of ~55 m and a 95th percentile of **8.8 km**.

Animal location

Address coordinates

Figure. Approximate address coordinates and animal locations with a distance of more than 50 km for a herdaddress combination.



140927 herd-address-combinations have both address coordinates and animal locations registered. The distance between these coordinate types ranges from 0 m to 161.6 km, with a median of ~23 m and a 95th percentile of ~70 m.

# Conclusion

Defining animal locations based on register data is not easy, as registrations can be ambiguous.

# **Funding Acknowledgement**